

2nd Floor, A Wing, Fortune Avirahi, Jambli Galli Jain Derasar Road, Borivali (W), Mumbai - 400 092.

• +91-22-5070 5050 / 2898 2133 / 7912 / 7914

compliance@heranba.com

www.heranba.co.in

CIN No.L24231GJ1992PLC017315



Date: February 10, 2024

To,

BSE Limited

Phiroze Jeejeebhoy Towers, Dalal Street,

Mumbai- 400001,India

To,

National Stock Exchange of India Limited

Exchange Plaza, 5th Floor Plot no. C/1, G Block, Bandra - Kurla Complex,

Bandra (E), Mumbai - 400 051, India

Scrip Code: 543266

Symbol: HERANBA

Sub: Newspaper Publication of Financial Results for Quarter ended on December 31, 2023

We refer to our Letter dated February 09, 2024 wherein we informed the outcome of the board meeting held on <u>Friday, February 09, 2024</u> inter alia, to consider and approve the financial results for the Quarter ended on December 31, 2023.

Further we wish to inform that the financial results for the Quarter ended December 31, 2023 have been published in the following newspaper(s):

- 1. Financial Express (Mumbai) dated February 10, 2024
- 2. Mumbai Lakshadweep-(in Marathi) dated February 10, 2024
- 3. Financial Express (Ahmedabad) dated February 10, 2024
- 4. Financial Express (Ahmedabad in Gujarati) dated February 10, 2024

The extract(s) of the aforesaid Newspaper Publication are enclosed herewith.

You are requested to kindly take the above information on record.

Thanking you,
Yours Faithfully,
For Heranba Industries Limited

Abdul Latif
Company Secretary and Compliance Officer
Membership No.: A17009

Encl: As above

FINANCIAL EXPRESS



Shristi Infrastructure Development Corporation Limited

Regd. Office: Plot No. X - 1, 2 & 3, Block-EP, Sector V, Salt Lake City, Kolkata-700 091 CIN - L65922WB1990PLC049541

Phone No.: (033) 4020 2020 / 4015 4646

E-mail: investor.relations@shristicorp.com, Website: www.shristicorp.com

EXTRACT OF UNAUDITED STANDALONE AND CONSOLIDATED FINANCIAL RESULTS FOR THE QUARTER AND NINE MONTHS ENDED 31ST DECEMBER, 2023

		STANDALONE						CONSOLIDATED					
SI.	Particulars		Quarter Ended		9 Month	ns Ended	Year Ended		Quarter Ended	1	9 Mont	hs Ended	Year Ended
No.	127-1172-1174-1	31.12.2023	30.09.2023		THE RESERVE THE PARTY OF THE PA	31.12.2022	31.03.2023	31.12.2023	30.09.2023	The state of the s	31.12.2023	31.12.2022	31.03.2023
	ALCOHOL IN THE	Unaudited	Unaudited	Unaudited	Unaudited	Unaudited	Audited	Unaudited	Unaudited	Unaudited	Unaudited	Unaudited	Audited
1	Total Income from operations	2,065.11	1,545.30	1,747.77	5,235.17	4,227.69	5,205.63	6,094.80	4,260.76	5,478.29	14,674.55	18,307.00	22,575.45
2	Net Profit / (Loss) for the period ((before Tax and Exceptional item)	(1,179.20)	(1,230.55)	(1,455.16)	(3,460.38)	(4,638.37)	(6,460.81)	(1,185.42)	(1,541.03)	(1,702.02)	(3,845.03)	(5,243.45)	(6,869.57)
3	Net Profit / (Loss) for the period before Tax (after Exceptional item)	(1,179.20)	(1,230.55)	(1,455.16)	(3,460.38)	(4,638.37)	(7,509.76)	(1,185.42)	(1,541.03)	(1,702.02)	(3,845.03)	(5,243.45)	(7,918.52)
4	Net Profit / (Loss) for the period after Tax (after Exceptional item)	(1,395.65)	(1,286.00)	(1,447.96)	(3,787.74)	(4,783.43)	(7,841.53)	(1,405.61)	(1,601.90)	(1,702.78)	(4,181.55)	(5,451.85)	(8,304.82)
5	Total Comprehensive Income for the period [Comprising Profit / (Loss) for the period (after tax) and Other Comprehensive Income (after tax)]	(1,395.92)	(1,286.28)	(1,446.87)	(3,788.55)	(4,780.17)	(7,842.58)	(1,907.60)	(2,120:66)	(2,209.85)	(5,621.90)	(6,691.92)	(9,784.98)
6	Paid up Equity Share Capital (Face value Rs. 10/-)	2,220.00	2,220.00	2,220.00	2,220.00	2,220.00	2,220.00	2,220.00	2,220.00	2,220.00	2,220.00	2,220.00	2,220.00
7	Reserves (excluding Revaluation Reserves as shown in the Audited Balance Sheet)	(8,849.03)	(7,453.10)	(1,761.58)	(8,849.03)	(1,761.58)	(5,060.48)	(28,745.26)	(26,849.36)	(18,736.27)	(28,745.26)	(18,736.27)	(23,123.36)
8	Net Worth	(6,629.03)	(5,233.10)	458.42	(6,629.03)	458.42	(2,840.48)	(26,525.26)	(24,629.36)	(16,516.27)	(26,525.26)	(16,516.27)	(20,903.36)
9	Paid up Debt Capital/ Outstanding Debt	45,916.63	46,991.16	56,084,88	45,916.63	56,084.88	49,499.82	102,792.35	103,855.14	114,134.90	102,792.35	114,134.90	106,374.45
10	Debt Equity Ratio	(6.93)	(8.98)	122.34	(6.93)	122.34	(17.43)	(3.88)	(4.22)	(6.91)	(3.88)	(6.91)	(5.09)
11	Earning per Share (of Rs 10/- each)												
	(i) Basic (Rs.)	(6.29)	(5.79)	(6.52)	(6.29)	(21.55)	(35.32)	(8.59)	(9.55)	(9.96)	(25.32)	(30.16)	(44.02)
	(ii) Diluted (Rs.)	(6.29)	(5.79)	(6.52)	(6.29)	(21.55)	(35.32)	(8.59)	(9.55)	(9.96)	(25.32)	(30.16)	(44.02)
12	Debenture Redemption Reserve	2,718.76	2,618.07	2,315.98	2,718.76	2,315.98	2,416.68	2,718.76	2,618.07	2,315.98	2,718.76	2,315.98	2,416.68
13	Debt Service Coverage Ratio	(0.21)	(0.19)	0.11	(0.17)	0.06	(0.13)	0.12	(0.05)	0.30	0.07	0.29	0.14
14	Interest Service Coverage Ratio	(0.50)	(0.53)	0.13	(0.43)	0.07	(0.16)	0.28	(0.14)	0.35	0.18	0.34	0.17

Note: 1. The above financial results have been reviewed by the Audit Committee and approved by the Board of Directors at their meeting held on 9th February, 2024. 2. The above is an extract of the detailed format of Quarterly Financial Results filed with the Stock Exchanges under Regulation 33 of the SEBI (Listing Obligations and Disclosure Requirements) Regulations, 2015. The full format of the Quarterly Financial Results are available on the Stock Exchange website i.e BSE website (www.bseindia.com), Calcutta Stock Exchange Limited (www.cse-india.com) and Company's website (www.shristicorp.com).

Place : Kolkata Dated: 9th February, 2024 Shristi Infrastructure Development Corporation Limited Sunil Jha Managing Director

For and on behalf of the Board of Directors

BOMBAY WIRE ROPES LIMITED

CIN: L24110MH1961PLC011922

Regd. Office: 401/405, Jolly Bhavan 1, 10, New Marine Lines, Mumbai 400020 Email: contactus@bombaywireropes.com | website: www.bombaywireropes.com

EXTRACT OF UNAUDITED FINANCIAL RESULTS FOR THE QUARTER **AND NINE MONTHS ENDED 31 DECEMBER 2023**

Particulars	Quarter ended	Quarter ended	Quarter ended	Nine months ended	Nine months ended	Year Ended
Particulars	31.12.2023	30.9.2023	31.12.2022	31.12.2023	31.12.2022	31.03.2023
	Unaudited	Unaudited	Unaudited	Unaudited	Unaudited	Audited
Total Income	2.88	4.36	3.69	9.31	9.22	10.79
Other Income	2.88	4.36	3.69	9.31	9.22	10.79
Net Profit / (Loss) for the period/year	010/03/03	11/06/22	1000000	SWIELE	8200000000	Name of the
(before tax and exceptional items)	(13.50)	(12.03)	(6.34)	(33.66)	(21.58)	(32.26)
Net Profit / (Loss) for the period/ year before tax	2000000	22.47.000	116 101.003	= 125000±16	The County	unitar unit
(after exceptional items)	(13.50)	(12.03)	(6.34)	(33.66)	(21.58)	(32.36)
Net Profit / (Loss) for the period/ year	0.000					COMP. STOCKE
(after tax and exceptional items)	(13.50)	(12.03)	(6.34)	(33.66)	(21.58)	(38.59)
Total comprehensive income for the period/ year	3(1) 5345 5445	19000000000	1000000	11.25.000000	A10-12000	0.14.00000
(comprising profit/(loss) for the period/ year (after tax)		143111				
and other comprehensive income (after tax)	66.63	(10.68)	(21.92)	88.80	72.80	23.99
Equity Share Capital	53.40	53.40	53.40	53.40	53.40	53.40
Other Equity						676.92
Earning Per Share (of Rs. 1/- each)						
(not annualised for quarterly figures)						
Basic	(0.25)	(0.23)	(0.12)	(0.63)	(0.40)	(0.72)
Diluted	(0.25)	(0.23)	(0.12)	(0.63)	(0.40)	(0.72)

The above results have been approved and taken on record by the Board of Directors in their meeting held on 09th February, 2024 The above is an extract of the detailed format of the financial results for the quarter and nine months ended 31st December 2023, filed with the Stock Exchange on 09th January, 2024 under Regulation 33 of the SEBI (Listing Obligations and Disclosure Regulrements) Regulations, 2015. The full format of the financial results are available on the website www.bombaywireropes.com of the Company and on the website of the Stock Exchange at www.bseindia.com

For Bombay Wire Ropes Limited

Place : Mumbai Date: 09th February, 2024 Raj Kumar Jhunjhunwala Whole Time Director DIN: 01527573

FORM A
PUBLIC ANNOUNCEMENT

(Under Regulation 6 of the Insolvency and Bankruptcy Board of India (Insolvency Resolution Process for Corporate Persons) Regulations, 2016) FOR THE ATTENTION OF THE CREDITORS OF VIDHATA METAL PRIVATE LIMITED

	RELEVANT PA	
	Name of Corporate Debtor	VIDHATA METAL PRIVATE LIMITED
2.	Date of incorporation of Corporate Debtor	07-03-2008
3.	Authority under which Corporate Debtor is incorporated/registered	Registrar of Companies, Delhi
4.	Corporate Identity Number of Corporate Debtor	U27310DL2008PTC175013
5.	Address of Registered Office and Principal Office (if any) of the Corporate Debtor	Registered Office: ROOM NO. 2, 2ND FLOOR, HOUSE NO. 280 POCKET-7, SECTOR-24, ROHINI, North West, DELHI, Delhi, India, 110085
6.	Insolvency Commencement Date in respect of the Corporate Debtor	06-02-2024 (The Order Dated 06-02-2024 was communicated to IRP on 08-02-2024)
7.	Estimated date of closure of Insolvency Resolution Process	04-08-2024
8.	Name and registration number of the Insolvency Professional acting as interim resolution professional	Mr. Ashish Vyas Registration No: - IBBI/IPA-001/IP-P-01520/2018 -2019/12267
9.	Address and e-mail of the interim resolution professional, as registered with the Board	Address:B-1A Viceroy Court CHS, Thakur Village,Kandiv (East), Mumbai Suburban, Maharashtra- 400 101 Email id: -ashishvyas2006@gmail.com
10.	Address and e-mail to be used for correspondence with the Interim Resolution Professional	Address: -A-402 Suashish IT Park, Dattapada Roa Borivali (East), Mumbai 400066. Email id:-cirp.vidhatametal@dimax.in
11.	Last date for submission of claims	20-02-2024
12.	Classes of creditors, if any, under clause (b) of sub section (6A) of section 21, ascertained by the Interim Resolution Professional	Not Applicable
13.	Name of Insolvency Professionals identified to act as Authorized Representative of Creditors in a class (Three names for each class)	Not Applicable
14.	(a) Relevant Forms and (b) Details of Authorized Representatives are available at:	(a)Forms can be downloaded from:https://ibbi.gov.in/home/downloads (b)Not Applicable

2024 was communicated to IRP on 08-02-2024) vide order in Company Petition No. (IB)-170(ND)/2023. The creditors of VIDHATA METAL PRIVATE LIMITED, are hereby called upon to submit their claims with proof or or before20"February,2024 to the interim resolution professional at the address mentioned against entry No. 10. The financial creditors shall submit their claims with proof by electronic means only. All other creditors may submi

A financial creditor belonging to a class, as listed against the entry No. 12, shall indicate its choice of authorized representative from among the three insolvency professionals listed against entry No.13 to act as authorized representative of the class [specify class] in Form CA. - Not Applicable Submission of false or misleading proofs of claim shall attract penalties.

Date: 10th February 2024 Place: Mumbai

Mr. Ashish Vyas IRP of VIDHATA METAL PRIVATE LIMITED

FORM A

PUBLIC ANNOUNCEMENT

(Under Regulation 6 of the Insolvency and Bankruptcy Board of India (Insolvency Resolution Process for Corporate Persons) Regulations, 2016) FOR THE ATTENTION OF THE CREDITORS OF

AGSON GLOBAL PRIVATE LIMITED RELEVANT PARTICULARS

	THE TANKET I	MILLIOUEMING
1.	Name of corporate debtor	Agson Global Private Limited
2.	Date of incorporation of corporate debtor	29 May 1997
3.		Registrar of Companies, Delhi under Compan Act, 1956
4.	Corporate Identity No. / Limited Liability	U51909DL1997PTC087560

Identification No. of corporate debtor Address of the registered office and Registered Office at: JA-1218-1225,12th Floor principal office (if any) of corporate debtor | DLF Tower-A, Jasola, New Delhi-110025 Insolvency commencement date in 30 January 2024 (the order was uploaded on the

respect of corporate debtor NCLT website on 08 February 2024) Estimated date of closure of insolvency 28 July 2024 resolution process Name and registration number of the Mr. Shailesh Verma

insolvency professional acting as interim IBBI Registration No. resolution professional IIBBI/IPA-002/IP-N00070/2017-18/101481 Address and e-mail of the interim E1004, Vijaya Apartments, Mall Road, Ahinsa resolution professional, as registered with Khand 2. Near Shanti Gopal Hospital Indirapuram, Ghaziabad, Uttar Pradesh-201014

E-mail: shailesh3108@gmail.com 10. Address and e-mail to be used for Deloitte India Insolvency Professionals LLP, 7th correspondence with the Interim Floor, Building 10, Tower-B, DLF Cyber City. Phase-II, Gurugram, Haryana-122002 Email: agson.cirp@gmail.com

11. Last date for submission of claims 22 February 2024 12 Classes of creditors, if any, under clause No class of creditors has been ascertained by (b) of sub-section (6A) of section 21, the IRP as on date ascertained by the interim resolution professional

13. Names of Insolvency Professionals Not Applicable (As on date) identified to act as Authorised Representative of creditors in a class (Three names for each class) 14. (a) Relevant Forms and a) The relevant forms can be downloaded at https://ibbi.gov.in/home/downloads (b) Details of authorized representatives

Notice is hereby given that the National Company Law Tribunal, New Delhi Bench-II has ordered the commencement of a corporate insolvency resolution process of AGSON GLOBAL PRIVATE LIMITED on 30 January 2024 (the order was uploaded on the NCLT website on 08 February 2024).

(b) Not Applicable

The creditors of AGSON GLOBAL PRIVATE LIMITED are hereby called upon to submit their claims with proof on or before 22 February 2024 to the interim resolution professional

at the address mentioned against entry No. 10. The financial creditors shall submit their claims with proof by electronic means only. All other creditors may submit the claims with proof in person, by post or by electronic means.

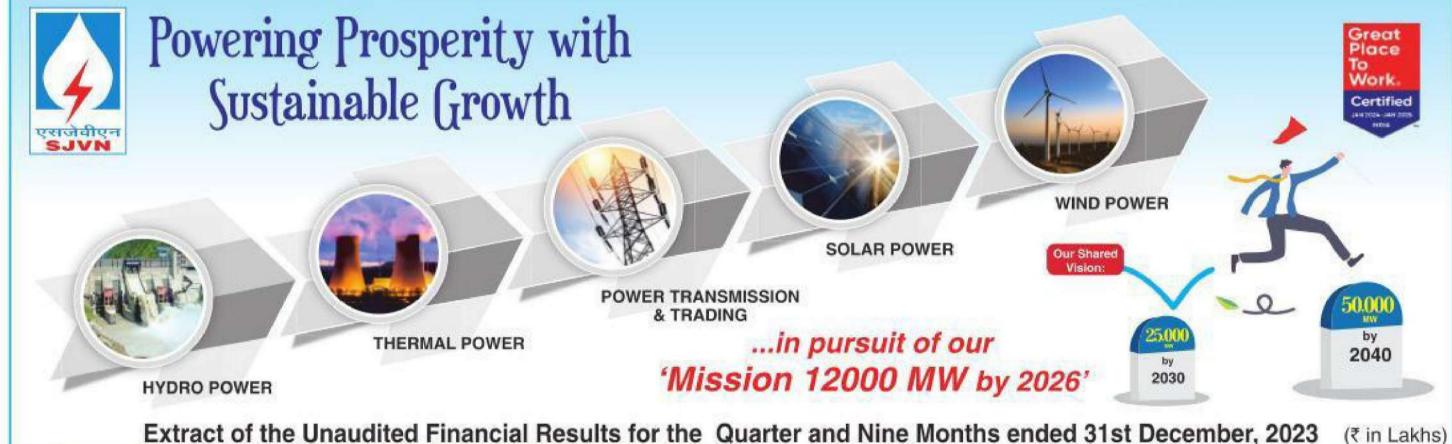
Submission of false or misleading proofs of claim shall attract penalties. Name and Signature of Interim Resolution Professional

Shailesh Verma Interim Resolution Professional of Agson Global Private Limited (under Corporate insolvency Resolution Process) Registration no. IBBI/IPA-002/IP-N00070/2017-18/10148

Registered Address: E-1004, Vijaya Apartments, Mall Road, Ahinsa Khand 2, Near Shanti Gopal Hospital. Indirapuram, Ghaziabad, Uttar Pradesh-201014 E-mail: shailesh3108@gmail.com

Date: 10 February 2024 Place: Ghaziabad, Uttar Pradesh

Communication Address: Deloitte India Insolvency Professionals LLP, 7th Floor, Building 10, Tower-B, DLF Cyber City Phase-II, Gurugram, Haryana-122002 Email: agson.cirp@gmail.com



										To a large state of the state o	III Editilo
S.	Particulars		S	tandalon	ie			Co	nsolidat	ted	
No.	A CONTROL OF CONTROL O	Quarte	r ended	Nine Mon	ths ended	Year ended	Quarter	ended	Nine Mon	ths ended	Year ended
		and the second s		31.12.2023 (Unaudited)				31.12.2022 (Unaudited)		31.12.2022 (Unaudited)	31.03.2023 (Audited)
1.	Total Income from Operations	53,655	55,167	2,07,191	2,43,866	2,93,541	54,331	55,199	2,09,646	2,43,458	2,93,835
2.	Profit before exceptional items and tax	19,315	33,370	1,12,873	1,51,859	1,76,176	19,945	33,048	1,13,685	1,51,242	1,76,729
3.	Profit before tax	16,816	31,615	1,10,374	1,50,104	1,73,213	17,446	31,293	1,11,186	1,49,487	1,73,766
4.	Net Profit after tax for the period	13,534	29,098	84,689	1,34,984	1,36,345	13,897	28,742	85,036	1,34,209	1,35,930
5.	Total Comprehensive Income after tax	13,488	29,057	84,542	1,34,862	1,36,143	13,851	28,701	84,889	1,34,087	1,35,727
6.	Paid-up equity share capital (Face value of share ₹10/- each)	3,92,980	3,92,980	3,92,980	3,92,980	3,92,980	3,92,980	3,92,980	3,92,980	3,92,980	3,92,980
7.	Other Equity excluding Revaluation Reserve	10,49,394	10,33,129	10,49,394	10,33,129	9,89,217	10,53,498	10,36,527	10,53,498	10,36,527	9,92,974
8.	Net Worth	14,42,374	14,26,109	14,42,374	14,26,109	13,82,197	14,46,478	14,29,507	14,46,478	14,29,507	13,85,954
9.	Paid up Debt Capital	8,34,964	6,64,696	8,34,964	6,64,696	7,19,936	17,66,255	10,94,148	17,66,255	10,94,148	14,07,171
10.	Earnings Per Share for continuing operations (before net movement in regulatory deferral account balance) (of ₹10/- each) (not annualised) (in ₹)										
	- Basic & Diluted	0.32	0.65	2.14	3.13	3.50	0.33	0.64	2.15	3.11	3.49
11.	Earnings Per Share for continuing operations (after net movement in regulatory deferral account balance) (of ₹10/- each) (not annualised) (in ₹)				***						
	- Basic & Diluted	0.34	0.74	2.15	3.44	3.47	0.35	0.73	2.16	3.42	3.46
12.	Debt Equity Ratio	0.58	0.47	0.58	0.47	0.52	1.22	0.77	1.22	0.77	1.01
13.	Debt Service Coverage Ratio	2.07	3.48	3.01	5.26	4.05	2.27	3.68	3.17	5.38	4.22
14.	Interest Service Coverage Ratio	3.71	7.14	5.53	13.05	10.43	4.55	8.33	6.11	14.02	11.87

Notes: 1. The above is an extract of the detailed format of Quarterly/Nine Months Financial Results filed with the Stock Exchanges under Regulation 33 of the SEBI (Listing Obligations and Disclosure Requirements) Regulations, 2015. The full format of the Financial Results of the Company are available on the investor section of our website http://www.sjvn.nic.in and under Corporate Section of BSE Limited and National Stock Exchange of India Limited at http://www.bseindia.com & http://www.nseindia.com.

2. The Board of Directors has declared interim dividend of ₹1.15 per share (on face value of ₹10/- each) for the financial year 2023-24 in its meeting held on 09.02.2024. Place: New Delhi

Dated: 9th February, 2024

CIN: L40101HP1988GOI008409

Regd. Office: SJVN Corporate Office Complex, Shanan, Shimla-171006. HP (INDIA)

Liaison Office : Office Block, Tower-I, 6th Floor, NBCC Office Complex, East Kidwai Nagar, New Delhi-110023 Telephone: 0177-2660075, Fax: 0177-2660071

Email: investor.relations@sjvn.nic.in Website: www.sjvn.nic.in

(Akhileshwar Singh) Director (Finance) DIN:08627576

For and on Behalf of Board of Directors

CLASSIFIEDS

PROPERTY

PROPERTY FOR SALE

Duplex, Garden Studio, Twin Bungalow Made to order. Budget 29-19-39 Lacs. Neral-Murbad tourist belt. Commercial rent income. SALE. Investor Groups/ Buyers/ Civil Contractors Call: 9137871529 / 7738421724

0130039994-1

"IMPORTANT"

Whilst care is taken prior to acceptance of advertising copy, it is not possible to verify its contents. The Indian Express (P.) Limited cannot be held responsible for such contents, nor for any loss or damage incurred as a result of transactions with companies, associations or individuals advertising in its newspapers or Publications. We therefore recommend that readers make necessary inquiries before sending any monies or entering into any agreements with advertisers or otherwise acting on an advertisement in any manner whatspever.

HERANBA

CIN: L24231GJ1992PLC017315

Registered Office: Plot No. 1504/1505/1506/1 GIDC, Phase-III Vapi Valsad-396195, Gujarat, India. Corporate Office: 2nd Floor, A Wing, Fortune Avirahi, Jain Derasar Road, Borivali (West), Mumbai-400092, Maharashtra, India.

Email: compliance@heranba.com Website: www.heranba.co.in Tel No.: +91 22 28987912

STATEMENT OF STANDALONE AND CONSOLIDATED FINANCIAL RESULTS FOR THE QUARTER AND NINE MONTHES ENDED ON DECEMBER 31, 2023 (₹. in Crores except per share data)

		STANDALONE						16	CONSOLIDATED					
Sr.		Quarter Ended			Nine Mor	Nine Months Ended Year End		1	Quarter Ende	ad	Nine Mor	nths Ended	Year Ended	
No.	Particulars	31.12.2023	30.09.2023	31.12.2022	31.12.2023	31.12.2022	31.03.2023	31.12.2023	30.09.2023	31.12.2022	31.12.2023	3 31.12.2022	2 31.03.2023	
	2	(Reviewed)	(Reviewed)	(Reviewed)	(Reviewed)	(Reviewed)	(Audited)	(Reviewed)) (Reviewed)	(Reviewed)	(Reviewed)	(Reviewed)	(Audited)	
1,	Total Income from operations	301.70	429.51	280.21	1033.46	1065.48	1324.38	299.66	426.29	276.03	999.16	1058.64	1318.82	
2	Net Profit/(loss) for the Period	26.07	43.97	18.38	72.09	125.99	144.14	16.92	37.81	16.34	48.56	122.97	137.58	
	(before tax, exceptional items)	(C) - (C) (C) (C)	(100,000,000)	G. W. China	(1.50£670)	0.3001216	I Walter State of	US#902849	\$160085X	303404	CONTRACTO	Checkbar	TVCStebusi	
3	Exceptional items (expenses)	* '		1989		*		A	A I		*	100	A	
100	Net profit/(loss)for the period before tax (after exceptional items)	26.07	43.97	18.38	72.09	125.99	144.14	16.92	37.81	16.34	48.56	122.97	137.58	
	Net profit/(loss) for the period after tax (after exceptional items)	19.22	32.51	14.39	53.26	95.78	110.11	13.92	26.91	12.62	35.23	93.24	104.37	
	Total comprehensive income/ (loss) for the period	19.26	32.57	14.51	53.40	96.22	110.30	13.98	26.96	12.74	35.37	93.69	104.55	
7	Equity share capital (face value Rs. 10/- each)	40.01	40.01	40.01	40.01	40.01	40.01	40.01	40.01	40.01	40.01	40.01	40.0	
8	Other Equity	200	29	7450	4	A 28	776.10	4	82/	14	2	12	810.3	
	Earnings per share- (face value Rs. 10/- each)						11000000							
	Basic (in Rs.) Diluted (in Rs.)	4.80 4.80	8.12 8.12	3.60 3.60	13.31 13.31		27.52 27.52	3.48 3.48	1 1 1 1 1 1 1 1 1 1 1 1 1 1 1 1 1 1 1		8.81 8.81	23.30 23.30	26.0 26.0	

1. The above is an extract of the detailed format of financial results filed by the company with the stock exchanges under Regulation 33 of the SEBI (Listing Obligations and Disclosure Requirements) Regulation, 2015. The Full format of these results is available on the stock exchanges website i.e. www.bseindia.com&www.nseindia.comand also on the company's website www.heranba.co.in.

The above results have been reviewed by the Audit Committee and thereafter approved by the board of directors in their respective meetings held on February 09, 2024.

The previous financial period figures have been regrouped/rearranged/restated wherever considered necessary.

By Order of the Board For Heranba Industries Limited Raghuram K. Shetty Managing Director

DIN: 00038703

Place : Mumbai Date: February 09, 2024

financialexp.epa

are available at:





मुंबई लक्षदीप 🕓

राज्यातील हातमाग विणकरांना मिळणार प्रोत्साहन

सोलापूर, राज्यातील व्यवसायातील विणकरांना देण्यासाठी

ः विणकर सहकारी संस्था. योजना दरवर्षी राबविण्यात हातमागावर हातमाग खाजगी क्षेत्रातील हातमाग करीता हातमाग विणकरांनी डिझाईनच्या प्रोत्साहन विणकरांसाठी हातमाग हातमाग कापड रूपर्धा व बक्षिस

Appendix-16

(Under the Bye-law No. 35)

The Form of Notice, inviting claims or objections to the transfer of the shares and the

interest of the Deceased member in the capital/property of the Society

NOTICE

SMT. PUSHPALATA RAGHUNATH PATIL, was one of the first co-owner and member of the Nirman Palace 'C & D' BLDG C.H.S. Ltd, having address at Rajmata Jijabai Road, Pump House, Andheri (East), Mumbai - 400093, having individual 50% shares as ownership right and who was holding Flat No. 103, First floor, D Wing, who died intestate

on dated, 04.07.2003, at Mumbai without making any nomination in the society. However MR. RAGHUNATH PUNDLIK PATIL (Husband of the said deceased) also expired or

MIK. RAGHUNAI H PUNDLIK PATIL (Husband of the said deceased) also expired on dated. 14.05.1992 at Mumbai. However, MR. RAJENDRA RAGHUNATH PATIL (Son of the said deceased) also expired on dated. 07.12.2008 at Mumbai. The said deceased LATE PUSHPALATA RAGHUNATH PATIL. surviving legal heirs was her Daughter MRS. ANURADHA PRABHAKAR MAYEKAR, her Son MR. PRADEEP RAGHUNATH PATIL, her Daughter in law MRS. RAJESHREE RAJENDRA PATIL (Widow of LATE

RAJENDRA RAGHUNATH PATIL), her Grandson MR. PRATIK RAJENDRA PATI (Son of LATE RAJENDRA RAGHÜNATH PATIL), her Granddaughter MS. GAYATRI RAJENDRA PATIL (Daughter of LATE RAJENDRA RAGHUNATH PATIL), her Son MR. MAHENDRA RAGHUNATH PATIL, her Son MR. SHAILENDRA RAGHUNATH PATIL her Son MR. SATISH RAGHUNATH PATIL and her Son MR. NANDKISHORE RAGHUNATH PATIL and they have submitted their claims for the transfer of said flat and the said her 50% shares in the name of MR. MAHENDRA RAGHUNATH PATIL on demise

The society hereby invites claims or objections from the heir/s or other claimants/objector or objectors to the transfer of the said shares and interest of the deceased member in the capital/property of the society within a period of 15 days from the publication of this notice with copies of such documents and other proofs in support of his/her/their claims/objections for transfer of shares and interest of the deceased member in the capital/property of the society. If no claims/objections are received within the p prescribed above, the society shall be free to deal with the shares and interest of the deceased member in the capital/property of the society in such manners as provided under the bye-laws of the society. The claims/objections, if any, received by the society for transfer of shares and interest of the deceased member in the capital/property of the

society shall be dealt with in the manner provided under the bye-laws of the society. A copy of the registered bye-laws of the society is available for inspection by the claimants/objectors, in the office of the society/with the chairman of the society, from the

For and behalf of

Hon. Secratary

Nirman Palace 'C & D' BLDG C.H.S. Ltd.

of his Mother LATE PUSHPALATA RAGHUNATH PATIL.

हातमाग स्वयंसहाय्यता गट व येते. सदर कापड स्पर्धे पारंपारिक व अपारंपारीक अतिउत्कृष्ट

विणले ल्या

SANTOSH FINE - FAB LIMITED

SANTOSH

113, Sanjay Building No 6, Mittal Estate, Andheri (East), Mumbai - 400 059 Ph no. 022- 28504758/2471 , Website : www.santoshgroup.in CIN: U7115MH1981PLC025443

Extract of Standalone Un-Audited Financial Results for the quarter and Nine Month ended 31.12.2023 ₹ In lakhe

B	Quarter ended	Nine Month ended	Quarter ended
Particulars	31.12.2023	31.12.2023	31.12.2022
	Unaudited	Unaudited	Unaudited
Total income from operations (net)	412.54	1,042.28	379.97
Net Profit / (Loss) for the period (before Tax, Exceptional and/or Extraordinary items)	(6.31)	(48.36)	3.02
Net Profit / (Loss) for the period before tax (after Exceptional and/or Extraordinary items)	(6.31)	(48.36)	3.02
Net Profit / (Loss) for the period after tax (after Exceptional and/or Extraordinary items)	(3.75)	(33.05)	3.02
Total Comprehensive Income for the period [Comprising Profit / (Loss) for the period (after tax) and Other Comprehensive Income (after tax)]	(3.75)	(33.05) 352.46	3.02 352.46
Equity Share Capital (Paid Up)			
Less: Calls in Arrears (On 304500 Share) Net Paid-up Capital	(9.14) 343.32	(9.14) 343.32	(9.16) 343.30
Reserves (excluding Revaluation Reserve as shown in the Balance Sheet of previous year)	=		-
Earnings Per Share (before extraordinary items) (of Rs. 10 /- each)			
(i) Basic	(0.11)	(0.94)	0.09
(ii) Diluted	(0.11)	(0.94)	0.09
Earnings Per Share (after extraordinary items) (of Rs. 10 /- each)			
(i) Basic	(0.11)	(0.94)	0.09
(ii) Diluted	(0.11)	(0.94)	0.09

Note: The above is an extract of the detailed format of Quarterly and Nine Month Results filed with the Stock Exchange under Regulation 33 of the SEBI (Listing Obligations and Disclosure Requirements) Regulations, 2015. The full format of the Quarterly and Nine Month Results are available on the Stock Exchange website viz. www.bseindia.com and Company's Website www.santoshgroup.in

For and on behalf of the Board of Director

Place: Mumbai Date : 09/02/2024

Santosh R Tulsiyar Managing Director DIN No 00310573

नाविण्यपूर्ण व / कलात्मक वाणाची प्रदर्शीत वाणामध्न निवड करून उत्कृष्ट वाणास प्रोत्साहनपर बक्षिस देवून हातम ाग विणकरांला प्रोत्साहन देण्यात येत आहे.

[POINT]

वन पॉईंट वन सोल्युशन्स लिमिटेड

(सीआयएन:एल७४९००एमएच२००८पीएलसी१८२८६९) (पुर्वीची वन पॉईट वन सोल्युशन्स प्रायदहेट लिमिटेड)

नोंदणीकृत कार्यालयः इंटरनेशनल इन्फोटेक पार्क, टी ५६२, टीवर-७, ह्या मवल, वाशो, नयी मुंबई-४००७०३. दुर:+९१(२२) ६६८७३८००, कॅक्स:+९१(२२) ६६८७३८८९, ई-मेक: investor@1point1.in, वेबसाईट: www.1point1.in ३१ डिसेंबर, २०२३ रोजी संपलेल्या तिमाहीकरीता अलेखापरिक्षीत एकत्रित वित्तीय निष्कर्षांचा अहवाल

		551				(क.लाखात, इना	
		9	रंपलेली तिमाही		संपलेले	संपलेले वर्ष	
я. Б.	तपशील	३१.१२.२३ अलेखापरिक्षित	३०.०९.२३ अलेखापरिक्षित	३१.१२.२२ अलेखापरिक्षित	३१.१२.२३ अलेखापरिक्षित	३९.९२.२२ अलेखापरिक्षित	३९.०३.२३ तेखापरिक्षित
100	कार्यचलनात्न एकूण उत्पन्न कालावधीकरिता निस्बळ नफा/(तोटा) (कर, अपवादात्मक	४२११.२३	४१७१,३२	\$448,80	१२१८६.१४	१०५५१.८०	१४४२३.९८
	आणि/किंवा विशेष साधारण बाबपूर्व) करपूर्व कालावधीकरिता निव्वळ नफा/(तोटा)	८३७.६७	८३२.९८	२९६.५२	२१२९.७४	87.365	१२८२.१६
	(अपवादात्मक आणि/किंवा विशेष साधारण बाबपूर्व) करानंतर कालावधीकरिता निध्वल नफा/(तोटा)	८३७.६७	ሪ\$२.९८	२९६.५२	२१२ ९.७ ४	20 5. 98	१२८२.१६
	(अपवादात्मक आणि/किंवा विशेष साधारण बाबनंतर) कालावधीकरिता एकूण सर्वकष उत्पन्न (कालावधीकरिता	५१६.१६	५९२.७६	२१३.५७	१४७२.३५	५८३.६८	८७८.९६
	सर्वेकप नफा/(तोटा) (करानंतर) आणि इतर सर्वेकप उत्पन्न (करानंतर))	488.30	484.68	२०९.९५	१४६०.५२	५६६,०६	८५६.१२
	असम्बाग भाइबल	879.40 8776.66	3906.66	3688.88	8226.66	3688.88	3688.88
W 00 00	राखीव (पुनर्मूत्यांकित राखीव वगळून) उत्पन्न प्रतिभाग (रू.२/- प्रत्येकी)	0770.00	4700.00	4847122	67.70.00	4047.57	१७५८.७२
1	म्ळ	0.30	0.30	0.88	0.15%	0.38	0.86
	सौमिकृत	0.30	0.\$0	2.88	8.64	0.38	0.86

	३१ डिसेंबर, २०२३ रोज	नी संपलेल्या तिमाहीकरीता अलेखा	परिक्षीत एकमेव वि	वेत्तीय निष्कर्पाचा	अहवाल		
		4	पंपलेली तिमाही		संपलेले	९ महिने	संपलेले वर्ष
अ. क.	तपशील	३१.१२.२३ अलेखापरिक्षत	३०.०९.२३ अलेखापरिक्षत	३१.१२.२२ अलेखापरिक्षित	३१.१२.२३ अलेखापरिक्षित	३१.१२.२२ अलेखापरिक्षित	३ १.०३.२३ लेखापरिधात
۹. ۲.	कार्यचलनातून एकूण उत्पन्न करपुर्व नका करानंतर नका	४२११.२३ ८४५.६४ ६०५.८९	४१०१.३२ ४३३.७५ ५९५.१५	३५५३.३८ २९७.९९ २१४.६८	१२३३५.६९ २२८८.८० १६३१.३४	१०५४८.६३ ८०९.३४ ५८०.८६	१४४१९.८६ १२८६.१४ ८७६.३१

वरील निष्कर्षांचे लेखासमितीद्वारे पुनर्विलोकन करण्यात आले आणि ९ फेब्रुवारी, २०२४ रोजी झालेल्या संचालक मंडळाच्या सभेत मान्य करण्यात आले

२ सेबी (लिस्टिंग ऑब्लिंगेशन्स ऑण्ड डिस्क्लोजर रिक्वायरमेंट्स) रेय्लेशन २०५५ च्या नियम ३३ अन्वये स्टॉक एक्सचेंजसह सादर करण्यात आलेली वित्तीय निष्कार्षीय सविस्तर नमुन्यातील उतारा आहे. वित्तीय निष्कर्षांचे संपूर्ण नमुना नॅशनल स्टॉक एक्सचेंज ऑफ इंडिया लिमिटेड आणि कंपनीच्या वेबसाईटवर उपलब्ध आहे

वन पॉईंट वन सोल्यशन्स लिमिटेडकरिता सही /-

ठिकाण: नवी मुंबई अक्षय छाब्रा दिनांक: ०९ फेब्रुवारी, २०२४ अध्यक्ष व व्यवस्थापकीय संचालक

SOMA PAPERS AND INDUSTRIES LIMITED

date of publication of this notice till the date of expiry of its period.

Place: Mumbai

Date: 10th February, 2024

Registered office: Unit No 8A, Mohatta Bhavan, 1st Floor, L. R. Papan Marg Off Dr. E Moses Road, Worli, Mumbai, Maharashtra, 400018. Website: www.somapapers.in, CIN: L21093MH1991PLC064085

Extract of Unudited Financial Results for the Quarter ended December 31, 2023

PARTICULARS	Quarter Ended 31-12-2023 Unaudited	Quarter Ended 30-09-2023 Unaudited	Quarter Ended 31-12-2022 Unaudited	9 Months Ended 31-12-2023 Unaudited	9 Months Ended 31-12-2022 Unaudited	Year Ended 31-03-2023 Audited
Total income from operations (net)		0.4	14	- 2	- 4	2.
Net Profit / (Loss) for the period (before						
Tax, Exceptional and/or Extraordinary items)	521.58	69.77	86.34	924.38	708.85	488.80
Net Profit / (Loss) for the period before tax						
(after Exceptional and/or Extraordinary items)	521,58	69.77	86.34	924.38	708.85	488.80
Net Profit / (Loss) for the period after tax						
(after Exceptional and/or Extraordinary items)	521.53	69.77	86.34	924.33	708.85	456.38
Total Comprehensive Income for the						
period [Comprising Profit / (Loss) for the period (after tax) and Other						
Comprehensive Income (after tax)]	521.53	69.77	86.34	924.33	708.85	456.38
Equity Share Capital	14,021.50	14,021.50	14,021.50	14,021.50	14,021.50	14,021.50
Other Equity		-	-	-	-	(8,104.43)
Earning Per Share (of Rs. 10/- each)						
- Basic and Diluted	0.37	0.05	0.06	0.66	0.51	0.33

 The above is an extract of the detailed format of the Quarterly Financial Results for the Quarter ended December, 31, 2023 filed with the Stock Exchange under Regulation 33 of the SEBI (Listing Obligations and Disclosure Requirements) Regulations, 2015 and Unaudited financials Prepared. The full format of the said quarterly Financial Results is available on the Stock Exchange websites. (www.bseindia.com) and o Company's website: www.somapapers.in of Director Place : Hyderabad

कामदगिरी फॅशन लिमिटेड

सीआयएन: एल५७५२०एमएच५९८७मीएलसी०४२४२४ **नोंदणीकृत कार्यालय:** सीटीएस क्र. ६२० व ६३८, तळमजला, ॲडव्हान्स हाऊस, प्लॉट ए-एआरके इंडस्ट्रीयल इस्टेट कंपाऊंड, मकवाना रोड, मरोळ, अंधेरी (पूर्व), मुंबई-४०००५९. दूर.:०२२-६९४३३०००, **वेबसाईट:** www.kflindia.com, **ई-मेल**: cs@kflindia.com ३१.१२.२०२३ रोजी संपलेल्या तिमाहीकरीता अलेखापरिक्षीत वित्तीय निष्कर्षाचा अहवाल

		अलेखा	परिक्षित	
		संपलेली तिमाई	ì	संपलेली नऊमाही
तपशिल	39.92.2023	30,0%,2023	39.92.2022	39.92.2023
कार्यचलनातून एकूण उत्पन्न कालावधीकरिता निव्वळ नफा/(तोटा) (कर, अपवादात्मक आणि/किंबा	4028,44	4824.08	\$900.65	4६२५९.३२
विशेप साधारण बाबपूर्व) कालावधीकरिता निव्वळ नफा/(तोटा) (अपवादात्मक आणि/किंवा विशेप	-443.28	-440.00	-420.43	(५४६,५६)
साधारण बाबनंतर) करानंतर कालावधीकरिता निव्वळ नफा/(तोटा) (अपवादात्मक आणि/किंवा	-443.29	-940.00	-920.93	(५४६.५६)
विशेष साधारण बाबनंतर) कालावधीकरिता एकूण सर्वकप उत्पन्न (कालावधीकरिता सर्वकप नफा/(तोटा)	-400.44	-498.80	-84.64	(३७०.५८)
(करानंतर) आणि इतर सर्वंकप उत्पन्न (करानंतर))	-86.26	442.24	-88.88	(348,40)
समभाग भांडवल	4८६.९४	4८६.९४	428.98	4८६.९४
इतर समगाग उत्पन्न प्रतिभाग (क.40/-प्रत्येकी)	1.0	150	57.0	1.5
अ) मूळ	(4.04)	(2.08)	(9.83)	(६.३५)
ब) सौँमिकृत	(4.64)	(2.08)	(9.83)	(६.३५)

- ३५.५२.२०२३ रोजी संपलेल्या तिमाही व अर्धवर्याकरिता वरील वित्तीय निष्कर्याचे लेखासमितीद्वारे पुनर्विलोकन करण्यात आले आणि ०९.०२.२०२४ रोजी झालेल्य संचालक मंडळाच्या सभेत मान्य करण्यात आले आणि वैधानिक लेखापरिक्षकांनी पुनर्विलोकन केले
- कंपनीने भिवंडी येथील त्यांचे गामेंट उत्पादन प्रक्रिया केली आहे. तथापि कंपनीच्या संजान युनिटमधील कार्य हे कंपनीच्या हातीतील आदेश पुर्ण करण्याकरिता चा
- कंपनी एकमेव व्यवसाय विभागात टेक्स्टाईल व्यवसायात कार्यरत आहे आणि इंडएएस ५०८ नुसार कोणत्याही वेगळा विभाग नाही मागील कालावधीचे आकडे चालु कालावधींच्या आकड्यांसह तुलनायोग्य करण्यासाठी जेथे आवश्यक आहे तेथे पुर्ननमुद/पुर्नगठीत करण्यात आले.

कामदगिरी फॅशन लिमिटेडकरित प्रदीप कुमार गोयंक 8,02,2028 अध्यक्षा व व्यवस्थापकीय संचाल

विस्तार अमर लिमिटेड

सीआयएन:एल०५०००एमएच१९८३पीएलसी२७२७०७ नोंदणीकृत कार्यालय: प्लॉट ए-४, एपीएमसी-मॅफको यार्ड, सेक्टर-१८, वाशी, नवी मुंबई-४००७०३.

दूरध्यनी: ९१-२२-२७८८०८२०, E-mail:roc.shubhra@gmail.com, Website:www.vistaramar.com ३१ डिसेंबर, २०२३ रोजी संपलेल्या तिमाही व नऊमाहीकरीता अलेखापरिक्षीत वित्तीय निष्कर्षाचा अहवाल

		4	ांपलेली तिमाई	ì	संपलेले	संपलेले मागील	
अ. क.	तपशील	३१ डिसे २०२३ अलेखपरिक्षित	३० सप्टे २०२३ अलेखापरिक्षित	३१ डिसे २०२२ अलेखापरिक्षित	३९ डिसे २०२३ अलेखापरिक्षित	३९ डिसे २०२२ अलेखापरिक्षित	लेखावर्ष ३१ मार्च २०२३ लेखापरिक्षित
٩.	कार्यचलनातून एकूण उत्पन्न	२१९३.५१	239.02	२०९२.९७	4904.82	४६४२.५३	६४१८.२५
η. η.	कालावधीकरिता निव्वळ नफा (कर, अपवादात्मक आणि/किंवा विशेष साधारण बाबपूर्व) करापूर्व कालावधीकरिता निव्वळ नफा	२२८.३५	३ ४.१२	90६.0३	834.30	3६९.६१	823.30
8.	(अपवादात्मक आणि/किंवा विशेष साधारण बाबनंतर) करानंतर कालावधीकरिता निव्वळ नफा	२२८.३५	३ ४. १ २	908.03	834.30	३६९.६१	823.30
ч.	(अपवादात्मक आणि/किंवा विशेष साधारण बाबनंतर) कालावधीकरिता एकूण सर्वकष उत्पन्न (कालावधीकरिता सर्वकष नमा/(तोटा) (करानंतर)	902,40	२४.२४	932.39	३२५.३७	२७६.३५	३१६.५१
	आणि इतर सर्वकष उत्पन्न (करानंतर))	902.40	28.28	932.39	324.30	२७६.३५	394.28
Ę	समभाग भांडवल	320.00	320.00	320.00	320.00	320.00	320.00
0	शाखीव (पुनमूल्याँकित शाखीव वगळून) मागील वर्षाच्या लेखापरिक्षात ताळेबंद पत्रकानुसार उत्पन्न प्रतिभाग (रू.१०/– प्रत्येकी)	एनए	एनए	एनए	एनए	एनए	६६९.००
	मूळ व सौमिकृत	4.39	90.0	8.93	90.90	८.६४	9.90

टिप: सेबी (लिस्टिंग ऑब्लिगेशन्स ॲण्ड डिस्क्लोजर रिकायरमेंट्स) रेग्युलेशन २०१५ च्या नियम ३३ अन्वयं स्टॉक एक्सचेंजसह सादर करण्यात आलेली ३१ डिसेंबर, २०२३ रोजी संपलेल्या तिमाही व नऊमाहीकरिता अलेखापरिक्षित वित्तीय निष्कर्याचे सविस्तर नमुन्यातील उतारा आहे. वित्ती निष्कर्षाचे संपूर्ण नमुना मुंबई स्टॉक एक्सचेंजच्या www.bseindia.com वेबसाईटवर उपलब्ध आहे.

सही /

दिनांक: ०९.०२.२०२४ राजेशकमार पंजारी - व्यवस्थापकीय संचाल काण: नवी मुंबई डीआयएन:००२६१८९५

HHERANBA

CIN: L24231GJ1992PLC017315

नोंदणी कार्यालयः प्लॉट क्र.१५०४/१५०५/१५०६/१ जीआयडीसी, फेझ-३, वापी, वलसाड, गुजरात-३९६१९५. कॉर्पोरेट कार्यालयः २रा मजला, ए विंग, फॉर्च्युन अविराही, जैन देशसर लेन, बोरिवली (पश्चिम), मुंबई-४०००९२, भारत. ई-मेल:compliance@heranba.com|वेबसाईट:www.heranba.co.in|व्रूर.क्र.:+९१-२२-२८९८९१२

३१ डिसेंबर, २०२३ रोजी संपलेल्या तिमाही व नऊमाहीकरिता अलेखापरिक्षित एकमेव व एकत्रित वित्तीय निष्कर्षाचा अहवाल

(रु.कोटीमध्ये, ईपीएस व्यतिरिक्त

				एक	मव					एका	त्रत		
	243	संपलेली तिमाही			संपलेले	९ महिने	संपलेले वर्ष		संपलेली तिमाही		संपलेले ९ महिने		संपलेले वर्ष
अ. क.	तपशील	३१.१२.२३ पुर्नविलोकीत	३०.०९.२३ पुर्नविलोकीत	३१.५२.२२ पुर्नविलोकीत	३१.१२.२३ पुर्नविलोकीत	३१.१२.२२ पुर्नविलोकीत	३१.०३.२३ लेखापरिक्षित	३१.१२.२३ पुर्नविलोकीत	३०.०९.२३ पुर्नविलोकीत	३१.१२.२२ पुर्नविलोकीत	३१.१२.२३ पुर्नविलोकीत	३१.१२.२२ पुर्नविलोकीत	३१.०३.२३ लेखापरिक्षित
9	कार्यचलनातून एकूण उत्पन्न	304.90	829.44	८२८०.२१	4033.88	4084.87	4328.32	२९९.६६	४२६.२९	206.03	९९९-५६	4042.88	9392.22
2	कालावधीकरिता निव्वळ नफा/(तोटा) (कर, अपवादात्मक बाबपूर्व)	25,00	83.90	46.36	υ 2.0 ς	424.88	988,98	48.92	30.29	46.38	४८.५६	422.90	430.46
3	अपवादात्मक बाब (खर्च)	-	-	Œ	9	- 8	-	-		9	- 6	-	-
8	करपूर्व कालावधीकरिता निव्वळ नफा/(तोटा) (अपवादात्मक बाबनंतर)	२६.०७	83.90	44.34	62.08	424.88	988.98	4६.९२	30.24	46.38	४८५६	422.90	430.42
4	करानंतर कालावधीकरिता निव्वळ नफा/(तोटा) (अपवादात्मक बाबनंतर)	49.22	32.49	98.39	43.25	84.00	990.99	43.92	25.54	42.52	34.23	93.28	408.30
ξ	कालावधीकरिता एकूण सर्वकम उत्पन्न/(तोटा)	49.28	32.40	98.99	43.80	९६.२२	990.30	43.96	२६.९६	42.08	34.30	93.59	908.44
Ø	सममाग भांडवल (दर्शनी मुल्य रु.५० प्रती)	90.09	80.09	80.09	80.04	80.09	90.08	80.09	80.09	80.04	80.09	90.09	80.04
6	इतर समभाग	(+)	-		(=)	-	OP.300	-	100	(=)	170	-	८५०.३७
9	उत्पन्न प्रतिभाग (दर्शनी मुल्य रू.५० प्रती) अ. मुळ (रू.) ब. सौमिकृत (रु.)	8. <i>c</i> 0 8.c0	८.५२ ८.५२	3.50 3.50	43.34 43.34	23.98 23.98	२७.५२ २७.५२	3.8C	£.03	3.44 3.44	८.८५ ८.८५	23.30 23.30	२६.०९ २६.०९

सेबी (लिस्टिंग ऑक्लिगेशन्स ॲण्ड डिस्क्लोजर रिकायरमेंट्स) रेप्युलेशन २०५५ च्या नियम ३३ अन्वये स्टॉक एक्सचेंजकडे सादर करण्यात आलेली वित्तीय निष्कपांचे सविस्तर नमुन्यातील उतारा आहे. वित्तीय निष्कपांचे संपूर्ण नमुना कंपनीच्या <u>www.heranba.co.in</u> वेबसाईटवर आणि

स्टॉक एक्सचेंजच्या www.bseindia.com व www.nseindia.com वेबसाईटवर उपलब्ध आहे. वरील वित्तीय निष्कर्याचे लेखासमितीद्वारे पुनर्विलोकन करण्यात आले आणि तद्नेतर ०९.०२.२०२४ रोजी झालेल्या संघालक मंडळाने नोंदपटावर घेण्यात आले

मागील वित्तीय कालावधीचे आकडे हे जेथे आवश्यक आहे तेथे पुर्नगठीत/पुर्ननमुद करण्यात आले.

दिनांक: ०९.०२.२०२४ ठिकाण : मुंबई

हेरंब इंडस्ट्रीज लिमिटेडकरित सही/ रघुराम के. शेट्टी (व्यवस्थापकीय संचालक



Alkem Laboratories Limited

Regd. Office: Alkem House, Senapati Bapat Marg, Lower Parel, Mumbai 400 013 CIN: L00305MH1973PLC174201

Extract of Unaudited Consolidated Financial Results for the Quarter and Nine months ended 31 December 2023

(₹ in Million except per share data)

Sr. No	Doublesdaye	Quarter ended	Nine months ended	Quarter ended	Year ended
No	Particulars	31.12.2023 (Unaudited)	31.12.2023 (Unaudited)	31.12.2022 (Unaudited)	31.03.2023 (Audited)
1	Total Income from Operations	33,238.7	97,317.6	30,409.1	1,15,992.6
2	Net Profit for the period (before tax and exceptional items)	7,062.1	17,647.6	5,388.9	14,077.5
1 2 3 4 5 6 7 8	Net Profit for the period before tax (after exceptional items)	6,549.0	16,557.9	5,388.9	13,047.7
4	Net Profit for the period after tax (after exceptional items) attributable to the owners of the Company	5,949.6	15,022.1	4,547.1	9,841.7
5	Total Comprehensive Income for the period attributable to the owners of the Company	6,004.2	15,305.4	4,871.9	10,994.8
6	Paid-up equity Share Capital (Face Value per Share: ₹ 2)	239.1	239.1	239.1	239.1
7	Other Equity				90,213.8
8	Earnings Per Share (not annualised)				
	a Basic (in ₹):	49.76	125.64	38.03	82.31
Ш	b Diluted (in ₹):	49.76	125.64	38.03	82.31

1 Key numbers of Standalone Financial Results

a. Total Income from Operations	24,945.9	73,823.5	22,967.2	90,545.5
b. Profit Before Tax	5,343.8	14,920.2	4,359.5	13,269.9
c. Profit After Tax	5,042.3	14,221.8	3,888.9	11,344.7

The above unaudited consolidated financial results of the Group were reviewed and recommended by the Audit Committee on 8 February 2024 and subsequently approved by the Board of Directors at its meeting held on 9 February 2024. The auditors have issued an unmodified report on the financial results for the quarter and nine months ended 31 December 2023.

The above is an extract of the detailed format of Quarterly/Year ended Financial Results filed with the Stock Exchanges under Regulation 33 of the SEBI (Listing and Other Disclosure Requirements) Regulations, 2015. The full format of the Quarterly/Year ended Financial Results are available on the Stock Exchange websites viz. www.bseindia.com and www.nseindia.com. The same is also available on the company website viz. www.alkemlabs.com

By Order of the Board For Alkem Laboratories Limited

Place: Mumbai Date: 9 February 2024

B. N. Singh **Executive Chairman** DIN: 00760310





Shristi Infrastructure Development Corporation Limited

Regd. Office: Plot No. X - 1, 2 & 3, Block-EP, Sector V, Salt Lake City, Kolkata-700 091 CIN - L65922WB1990PLC049541

Phone No.: (033) 4020 2020 / 4015 4646

E-mail: investor.relations@shristicorp.com, Website: www.shristicorp.com

EXTRACT OF UNAUDITED	STANDALONE AND	CONSOLIDATED FINANCIAL	RESULTS FOR THE	QUARTER AND NINE	NONTHS ENDED 319	T DECEMBER,	2023
						Ç	₹ in Lakh
	0.0	CTANDALONE			CONCOUNTED		

		STANDALONE						CONSOLIDATED					
SI. No.	Particulars		Quarter Ender	1	9 Monti	9 Months Ended Year Ended						hs Ended	Year Ended
NO.	(23,CM(2),CM)	31.12.2023	30.09.2023	31.12.2022	31.12.2023	31.12.2022	and communicate plants and properly along the result	31,12.2023	COMPANY OF THE PROPERTY OF THE PARTY OF THE	31.12.2022	THE PROPERTY AND PERSONS ASSESSED.	31.12.2022	31.03.2023
		Unaudited	Unaudited	Unaudited	Unaudited	Unaudited	Audited	Unaudited	Unaudited	Unaudited	Unaudited	Unaudited	Audited
1	Total Income from operations	2,065.11	1,545.30	1,747.77	5,235.17	4,227.69	5,205.63	6,094.80	4,260.76	5,478.29	14,674.55	18,307.00	22,575.45
2	Net Profit / (Loss) for the period (before Tax and Exceptional item)	(1,179.20)	(1,230.55)	(1,455.16)	(3,460.38)	(4,638.37)	(6,460.81)	(1,185.42)	(1,541.03)	(1,702.02)	(3,845.03)	(5,243.45)	(6,869.57)
3	Net Profit / (Loss) for the period before Tax (after Exceptional Item)	(1,179.20)	(1,230.55)	(1,455.16)	(3,460.38)	(4,638.37)	(7,509.76)	(1,185.42)	(1,541.03)	(1,702.02)	(3,845.03)	(5,243.45)	(7,918.52)
4	Net Profit / (Loss) for the period after Tax (after Exceptional item)	(1,395.65)	(1,286.00)	(1,447.96)	(3,787.74)	(4,783.43)	(7,841.53)	(1,405.61)	(1,601.90)	(1,702.78)	(4,181.55)	(5,451.85)	(8,304.82)
5	Total Comprehensive Income for the period [Comprising Profit / (Loss) for the period (after tax) and Other Comprehensive Income (after tax)]	(1,395.92)	(1,286.28)	(1,446.87)	(3,788.55)	(4,780.17)	(7,842.58)	(1,907.60)	(2,120.66)	(2,209.85)	(5,621.90)	(6,691.92)	(9,784.98)
6	Paid up Equity Share Capital (Face value Rs. 10/-)	2,220.00	2,220.00	2,220.00	2,220,00	2,220.00	2,220.00	2,220.00	2,220.00	2,220.00	2,220.00	2,220.00	2,220.00
7	Reserves (excluding Revaluation Reserves as shown in the Audited Balance Sheet)	(8,849.03)	(7,453.10)	(1,761.58)	(8,849.03)	(1,761.58)	(5,060.48)	(28,745.26)	(26,849.36)	(18,736.27)	(28,745.26)	(18,736.27)	(23, 123.36)
8	Net Worth	(6,629.03)	(5,233.10)	458.42	(6,629.03)	458.42	(2,840.48)	(26,525.26)	(24,629.36)	(16,516.27)	(26,525.26)	(16,516.27)	(20,903.36)
9	Paid up Debt Capital/ Outstanding Debt	45,916.63	46,991.16	56,084.88	45,916.63	56,084.88	49,499.82	102,792.35	103,855.14	114,134.90	102,792.35	114,134.90	106,374:45
10	Debt Equity Ratio	(6.93)	(8.98)	122.34	(6.93)	122.34	(17.43)	(3.88)	(4.22)	(6.91)	(3.88)	(6.91)	(5.09
11	Earning per Share (of Rs 10/- each)												
	(i) Basic (Rs.)	(6.29)	(5.79)	(6.52)	(6.29)	(21.55)	(35.32)	(8.59)	(9.55)	(9.96)	(25.32)	(30.16)	(44.02)
	(ii) Diluted (Rs.)	(6.29)	(5.79)	(6.52)	(6.29)	(21.55)	(35.32)	(8.59)	(9.55)	(9.96)	(25.32)	(30.16)	(44.02)
12	Debenture Redemption Reserve	2,718.76	2,618.07	2,315.98	2,718.76	2,315.98	2,416.68	2,718.76	2,618.07	2,315.98	2,718.76	2,315.98	2,416.68
13	Debt Service Coverage Ratio	(0.21)	(0.19)	0.11	(0.17)	0.06	(0.13)	0.12	(0.05)	0.30	0.07	0.29	0.14
14	Interest Service Coverage Ratio	(0.50)	(0.53)	0.13	(0.43)	0.07	(0.16)	0.28	(0.14)	0.35	0.18	0.34	0.17

the detailed format of Quarterly Financial Results filed with the Stock Exchanges under Regulation 33 of the SEBI (Listing Obligations and Disclosure Requirements) Regulations, 2015. The full format of the Quarterly Financial Results are available on the Stock Exchange website i.e BSE website (www.bseindia.com), Calcutta Stock Exchange Limited (www.cse-india.com) and Company's website (www.shristicorp.com).

Place : Kolkata Dated: 9th February, 2024

For and on behalf of the Board of Directors Shristi Infrastructure Development Corporation Limited Sunil Jha Managing Director

BOMBAY WIRE ROPES LIMITED

CIN: L24110MH1961PLC011922 Regd. Office: 401/405, Jolly Bhavan 1, 10, New Marine Lines, Mumbai 400020

Email: contactus@bombaywireropes.com | website: www.bombaywireropes.com

(all figures in Rs. Lakhs)												
Particulars	Quarter ended	Quarter ended	Quarter ended	Nine months ended	Nine months ended	Year Ended						
Particulars	31.12.2023	30.9.2023	31.12.2022	31.12.2023	31.12.2022	31.03.2023						
	Unaudited	Unaudited	Unaudited	Unaudited	Unaudited	Audited						
Total Income	2.88	4.36	3.69	9.31	9.22	10.79						
Other Income	2.88	4.36	3.69	9.31	9.22	10.79						
Net Profit / (Loss) for the period/year		2002000										
(before tax and exceptional items)	(13.50)	(12.03)	(6.34)	(33.66)	(21.58)	(32.26)						
Net Profit / (Loss) for the period/ year before tax	1 A THINK SOLEM		10.000.00.00	ii ixuleng wat	ED N. SONOT OF THE							
(after exceptional items)	(13.50)	(12.03)	(6.34)	(33.66)	(21.58)	(32.36)						
Net Profit / (Loss) for the period/ year	M A	W 20	75 25	120 1200	CORT. Aspect	20, 70						
(after tax and exceptional items)	(13.50)	(12.03)	(6.34)	(33.66)	(21.58)	(38.59)						
Total comprehensive income for the period/ year	1 100 500 51	11174-11174-111	(37/2019/70.)	100000000000000000000000000000000000000	10,190,000,000	E0139224)						
(comprising profit/(loss) for the period/ year (after tax)												
and other comprehensive income (after tax)	66.63	(10.68)	(21.92)	88.80	72.80	23.99						
Equity Share Capital	53.40	53.40	53.40	53.40	53.40	53.40						
Other Equity	3,000,000	A CONTRACTOR OF THE PARTY OF TH	CAMORESCI	100000000000000000000000000000000000000	Statement in	676.92						
Earning Per Share (of Rs. 1/- each)						7655364						
(not annualised for quarterly figures)												
Basic	(0.25)	(0.23)	(0.12)	(0.63)	(0.40)	(0.72)						
Diluted	(0.25)	(0.23)	(0.12)	(0.63)	(0.40)	(0.72)						

The above results have been approved and taken on record by the Board of Directors in their meeting held on 09th February, 2024 The above is an extract of the detailed format of the financial results for the quarter and nine months ended 31st December 2023, filed with the Stock Exchange on 09th January, 2024 under Regulation 33 of the SEBI (Listing Obligations and Disclosure Requirements) Regulations, 2015. The full format of the financial results are available on the website www.bombaywireropes.com of the Company and

2030

For Bombay Wire Ropes Limited

Place: Mumbai Date: 09th February, 2024

on the website of the Stock Exchange at www.bseindia.com

Raj Kumar Jhunjhunwala Whole Time Director DIN: 01527573

FC	PUBLIC ANN (Under Regulation 6 of the Insolve (Insolvency Resolution Process for CO) OR THE ATTENTION OF THE CREDITO	RM A IOUNCEMENT ency and Bankruptcy Board of India Corporate Persons) Regulations, 2016) RS OF VIDHATA METAL PRIVATE LIMITED
	RELEVANT PA	RIICULARS
1.	Name of Corporate Debtor	VIDHATA METAL PRIVATE LIMITED
2.	Date of incorporation of Corporate Debtor	07-03-2008
2	Authority under which Corporate Debtor	Registrar of Companies Delhi

1.	Name of Corporate Debtor	VIDHATA METAL PRIVATE LIMITED
2.		
3.	Authority under which Corporate Debtor is incorporated/registered	Registrar of Companies, Delhi
4.	Corporate Identity Number of Corporate Debtor	U27310DL2008PTC175013
5.	Address of Registered Office and Principal Office (if any) of the Corporate Debtor	Registered Office: ROOM NO. 2, 2ND FLOOR, HOUSE NO. 280 POCKET-7, SECTOR-24, ROHINI, North West, DELHI, Delhi, India, 110085
6.	Insolvency Commencement Date in respect of the Corporate Debtor	06-02-2024 (The Order Dated 06-02-2024 was communicated to IRP on 08-02-2024)
7.	Estimated date of closure of Insolvency Resolution Process	04-08-2024
8.	Name and registration number of the Insolvency Professional acting as interim resolution professional	Mr. Ashish Vyas Registration No: - IBBI/IPA-001/IP-P-01520/2018 -2019/12267
9.	Address and e-mail of the interim resolution professional, as registered with the Board	Address:B-1A Viceroy Court CHS, Thakur Village,Kandiv (East), Mumbai Suburban, Maharashtra- 400 101 Email id: -ashishvyas2006@gmail.com
10.	Address and e-mail to be used for correspondence with the Interim Resolution Professional	Address: -A-402 Suashish IT Park, Dattapada Ro Borivali (East), Mumbai 400066. Email id:-cirp.vidhatametal@dimax.in
11.	Last date for submission of claims	20-02-2024
12.	Classes of creditors, if any, under clause (b) of sub section (6A) of section 21, ascertained by the Interim Resolution Professional	Not Applicable
13.	to act as Authorized Representative of Creditors in a class (Three names for each class)	Not Applicable
14.	(a) Relevant Forms and (b) Details of Authorized Representatives are available at:	(a)Forms can be downloaded from:https://ibbi.gov.in/home/downloads (b)Not Applicable

2024 was communicated to IRP on 08-02-2024) vide order in Company Petition No. (IB)-170(ND)/2023. he creditors of VIDHATA METAL PRIVATE LIMITED, are hereby called upon to submit their claims with proof o or before 20th February, 2024 to the interim resolution professional at the address mentioned against entry No. 10. The financial creditors shall submit their claims with proof by electronic means only. All other creditors may submit ne claims with proof in person, by post or by electronic means. A financial creditor belonging to a class, as listed against the entry No. 12, shall indicate its choice of authorized

representative from among the three insolvency professionals listed against entry No.13 to act as authorized representative of the class [specify class] in Form CA. - Not Applicable Submission of false or misleading proofs of claim shall attract penalties.

Date: 10th February 2024 Place: Mumbai

Mr.Ashish Vyas IRP of VIDHATA METAL PRIVATE LIMITED

FORM A

PUBLIC ANNOUNCEMENT (Under Regulation 6 of the Insolvency and Bankruptcy Board of India (Insolvency Resolution Process for Corporate Persons) Regulations, 2016)

FOR THE ATTENTION OF THE CREDITORS OF AGSON GLOBAL PRIVATE LIMITED

	RELEVANT I	PARTICULARS
1.	Name of corporate debtor	Agson Global Private Limited
2	Date of incorporation of corporate debtor	29 May 1997
3.	Authority under which corporate debtor is incorporated / registered	Registrar of Companies, Delhi under Companies Act, 1956
4.	Corporate Identity No. / Limited Liability Identification No. of corporate debtor	U51909DL1997PTC087560
5.	Address of the registered office and principal office (if any) of corporate debtor	Registered Office at: JA-1218-1225,12th Floor DLF Tower-A, Jasola, New Delhi-110025
6.	Insolvency commencement date in respect of corporate debtor	30 January 2024 (the order was uploaded on the NCLT website on 08 February 2024)
7.	Estimated date of closure of insolvency resolution process	28 July 2024
8.	Name and registration number of the insolvency professional acting as interim resolution professional	
9.	Address and e-mail of the interim resolution professional, as registered with the Board	E1004, Vijaya Apartments, Mall Road, Ahinss Khand 2, Near Shanti Gopal Hospital Indirapuram, Ghaziabad, Uttar Pradesh-201014 E-mail: shailesh3108@gmail.com
10.	Address and e-mail to be used for correspondence with the interim resolution professional	THE ROLL AND THE PARTY OF THE P
11.	Last date for submission of claims	22 February 2024
12.	Classes of creditors, if any, under clause (b) of sub-section (6A) of section 21, ascertained by the interim resolution professional	

Notice is hereby given that the National Company Law Tribunal, New Delhi Bench-II has ordered the commencement of a corporate insolvency resolution process of AGSON GLOBAL PRIVATE LIMITED on 30 January 2024 (the order was uploaded on the NCLT website on 08 February 2024).

The creditors of AGSON GLOBAL PRIVATE LIMITED are hereby called upon to submit

(b) Not Applicable

(b) Details of authorized representatives https://ibbi.gov.in/home/downloads

13. Names of Insolvency Professionals Not Applicable (As on date)

identified to act as Authorised

Representative of creditors in a class

(Three names for each class)

14. (a) Relevant Forms and

are available at:

their claims with proof on or before 22 February 2024 to the interim resolution professional at the address mentioned against entry No. 10. The financial creditors shall submit their claims with proof by electronic means only. All

other creditors may submit the claims with proof in person, by post or by electronic means. Submission of false or misleading proofs of claim shall attract penalties.

> Name and Signature of Interim Resolution Professional Shailesh Verma

> > Phase-II, Gurugram, Haryana-122002

Email: agson.cirp@gmail.com

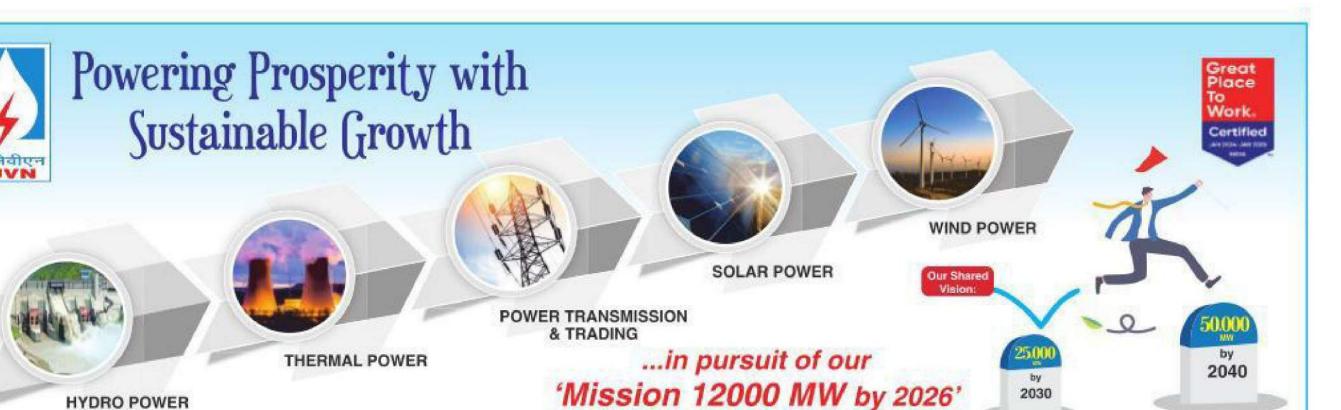
(a) The relevant forms can be downloaded at

Interim Resolution Professional of Agson Global Private Limited (under Corporate insolvency Resolution Process) Registration no. IBBI/IPA-002/IP-N00070/2017-18/10148 Registered Address:

E-1004, Vijaya Apartments, Mall Road, Ahinsa Khand 2, Near Shanti Gopal Hospital Indirapuram, Ghaziabad, Uttar Pradesh-201014 E-mail: shailesh3108@gmail.com Communication Address: Deloitte India Insolvency Professionals LLP, 7th Floor, Building 10, Tower-B, DLF Cyber City,

Date: 10 February 2024 Place: Ghaziabad, Uttar Pradesh





Extract of the Unaudited Financial Results for the Quarter and Nine Months ended 31st December, 2023

8.	Particulars		S	tandalor	ie			Co	nsolidat	ed	
No.		Quarte	ended	Nine Mon	ths ended	Year ended	Quarter	ended	Nine Mon	ths ended	Year ended
					31.12.2022 (Unaudited)			31.12.2022 (Unaudited)	31.12.2023 (Unaudited)		31.03.2023 (Audited)
1.	Total Income from Operations	53,655	55,167	2,07,191	2,43,866	2,93,541	54,331	55,199	2,09,646	2,43,458	2,93,835
2.	Profit before exceptional items and tax	19,315	33,370	1,12,873	1,51,859	1,76,176	19,945	33,048	1,13,685	1,51,242	1,76,729
3.	Profit before tax	16,816	31,615	1,10,374	1,50,104	1,73,213	17,446	31,293	1,11,186	1,49,487	1,73,766
4.	Net Profit after tax for the period	13,534	29,098	84,689	1,34,984	1,36,345	13,897	28,742	85,036	1,34,209	1,35,930
5.	Total Comprehensive Income after tax	13,488	29,057	84,542	1,34,862	1,36,143	13,851	28,701	84,889	1,34,087	1,35,727
6.	Paid-up equity share capital (Face value of share ₹10/- each)	3,92,980	3,92,980	3,92,980	3,92,980	3,92,980	3,92,980	3,92,980	3,92,980	3,92,980	3,92,980
7.	Other Equity excluding Revaluation Reserve	10,49,394	10,33,129	10,49,394	10,33,129	9,89,217	10,53,498	10,36,527	10,53,498	10,36,527	9,92,974
8.	Net Worth	14,42,374	14,26,109	14,42,374	14,26,109	13,82,197	14,46,478	14,29,507	14,46,478	14,29,507	13,85,954
9.	Paid up Debt Capital	8,34,964	6,64,696	8,34,964	6,64,696	7,19,936	17,66,255	10,94,148	17,66,255	10,94,148	14.07.171
10.	Earnings Per Share for continuing operations (before net movement in regulatory deferral account balance) (of ₹10/- each) (not annualised) (in ₹)										
	- Basic & Diluted	0.32	0.65	2.14	3.13	3.50	0.33	0.64	2.15	3.11	3.49
11.	Earnings Per Share for continuing operations (after net movement in regulatory deferral account balance) (of ₹10/- each) (not annualised) (in ₹)										
	- Basic & Diluted	0.34	0.74	2.15	3.44	3.47	0.35	0.73	2.16	3.42	3.46
12.	Debt Equity Ratio	0.58	0.47	0.58	0.47	0.52	1.22	0.77	1.22	0.77	1.01
13.	Debt Service Coverage Ratio	2.07	3.48	3.01	5.26	4.05	2.27	3.68	3.17	5.38	4.22
14.	Interest Service Coverage Ratio	3.71	7.14	5.53	13.05	10.43	4.55	8.33	6.11	14.02	11.87

Notes: 1. The above is an extract of the detailed format of Quarterly/Nine Months Financial Results filed with the Stock Exchanges under Regulation 33 of the SEBI (Listing Obligations and Disclosure Requirements) Regulations, 2015. The full format of the Financial Results of the Company are available on the investor section of our website http://www.sjvn.nic.in and under Corporate Section of BSE Limited and National Stock Exchange of India Limited at http://www.bseindia.com & http://www.nseindia.com.

2. The Board of Directors has declared interim dividend of ₹1.15 per share (on face value of ₹10/- each) for the financial year 2023-24 in its meeting held on 09.02.2024.

Place: New Delhi Dated: 9th February, 2024



HYDRO POWER

CIN: L40101HP1988GOI008409

Regd. Office: SJVN Corporate Office Complex, Shanan, Shimla-171006. HP (INDIA)

Telephone: 0177-2660075, Fax: 0177-2660071

Liaison Office: Office Block, Tower-I, 6th Floor, NBCC Office Complex, East Kidwai Nagar, New Delhi-110023 Email: investor.relations@sjvn.nic.in Website: www.sjvn.nic.in

(Akhileshwar Singh) Director (Finance) DIN:08627576

For and on Behalf of Board of Directors

CLASSIFIEDS

PROPERTY

PROPERTY FOR SALE

Duplex, Garden Studio, Twin Bungalow Made to order. Budget 29-19-39 Lacs. Neral-Murbad tourist belt. Commercial rent income. SALE. Investor Groups/ Buyers/ Civil Contractors Call: 9137871529 / 7738421724

0130039994-1

"IMPORTANT"

Whilst care is taken prior to acceptance of advertising copy, it is not possible to verify its contents. The Indian Express (F Limited cannot be held responsible for such contents, nor for any loss or damage incurred as a result of transactions with companies, associations or individuals advertising in its newspapers of Publications. We therefore recomma that readers make necessary inquiries before sending any monies or entering into any agreements with advertisers of otherwise acting on an advertisement in any manner whatsoever.

HERANBA

CIN: L24231GJ1992PLC017315

Registered Office: Plot No. 1504/1505/1506/1 GIDC, Phase-III Vapi Valsad-396195, Gujarat, India. Corporate Office: 2nd Floor, A Wing, Fortune Avirahi, Jain Derasar Road, Borivali (West), Mumbai-400092, Maharashtra, India. Email: compliance@heranba.com Website: www.heranba.co.in Tel No.: +91 22 28987912

STATEMENT OF STANDALONE AND CONSOLIDATED FINANCIAL RESULTS FOR THE QUARTER AND NINE MONTHES ENDED ON DECEMBER 31, 2023 (₹ . in Crores except per share data)

				STAND	ALONE					CONSO	LIDATED		
Sr.	Danie Jes	Q	uarter Ende	d	Nine Mon	ths Ended	Year Ended	C	uarter Ende	ed	Nine Mon	ths Ended	Year Ended
No.	Particulars	31.12.2023	30.09.2023	31.12.2022	31.12.2023	31.12.2022	31.03.2023	31.12.2023	30.09.2023	31.12.2022	31.12.2023	31.12.2022	31.03.2023
	1	(Reviewed)	(Reviewed)	(Reviewed)	(Reviewed)	(Reviewed)	(Audited)	(Reviewed)	(Reviewed)	(Reviewed)	(Reviewed)	(Reviewed)	(Audited)
1,	Total Income from operations	301.70	429.51	280.21	1033.46	1065.48	1324.38	299.66	426.29	276.03	999.16	1058.64	1318.82
2	Net Profit/(loss) for the Period (before tax, exceptional items)	26.07	43.97	18.38	72.09	125.99	144.14	16.92	37.81	16.34	48.56	122.97	137.58
3	Exceptional items (expenses)							-			0.40-20		11. 12. 13.
4	Net profit/(loss)for the period before tax (after exceptional items)	26.07	43.97	18.38	72.09	125.99	144.14	16.92	37.81	16.34	48.56	122.97	137.58
5	Net profit/(loss) for the period after tax (after exceptional items)	19.22	32.51	14.39	53.26	95.78	110.11	13.92	26.91	12.62	35.23	93.24	104.37
6	Total comprehensive income/ (loss) for the period	19.26	32.57	14.51	53.40	96.22	110.30	13.98	26.96	12.74	35.37	93.69	104.55
7	Equity share capital (face value Rs. 10/- each)	40.01	40.01	40.01	40.01	40.01	40.01	40.01	40.01	40.01	40.01	40.01	40.01
8	Other Equity	0.	-	-		-	776.10	-	-	77 . St	-	- 4	810.37
9	Earnings per share- (face value Rs. 10/- each) Basic (in Rs.) Diluted (in Rs.)	4.80 4.80	8.12 8.12	3.60 3.60	13.31 13.31	23.94 23.94	27.52 27.52	3.48 3.48	6.73 6.73	3.15 3.15	8.81 8.81	23.30 23.30	26.09 26.09

Note:

Place : Mumbai

Date: February 09, 2024

 The above is an extract of the detailed format of financial results filed by the company with the stock exchanges under Regulation 33 of the SEBI (Listing Obligations and Disclosure Requirements) Regulation, 2015. The Full format of these results is available on the stock exchanges website i.e. www.bseindia.com&www.nseindia.comand also on the company's website www.heranba.co.in.

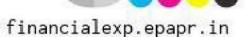
The above results have been reviewed by the Audit Committee and thereafter approved by the board of directors in their respective meetings held on February 09, 2024. 3. The previous financial period figures have been regrouped/rearranged/restated wherever considered necessary.

By Order of the Board

For Heranba Industries Limited

Raghuram K. Shetty Managing Director DIN: 00038703





સ્થળ : મુંબઇ

તારીખ : ૦૯ ફેબ્રુઆરી, ૨૦૨૪

Fin@lex

SML ISUZU LIMITED Regd. Office: Village Asron, Distt. Shahid Bhagat Singh Nagar (Nawanshahr) - 144 533, Punjab. CIN: L50101PB1983PLC005516 Website: www.smlisuzu.com, Emall id: investors@smlisuzu.com, T: 91 1881 270255, F: 91 1881 270223

EXTRACT OF UNAUDITED FINANCIAL RESULTS FOR THE QUARTER AND NINE MONTHS ENDED 31 DECEMBER 2023

	(Quarter ende	d	Nine mon	Year ended				
Particulars	31.12.2023	30.09.2023	31.12.2022	31.12.2023	31.12.2022	31.03.2023			
3		Unaudited							
Total income	387.10	498.81	328.35	1519.72	1239.85	1,824.71			
Net profit / (loss) for the period (before tax and exceptional items)	2.85	21.15	(0.96)	56.05	(7.79)	17.28			
Net profit/(loss) for the period before tax (after exceptional items)	2.85	21.15	(0.96)	56.05	(7.79)	17.28			
Net profit/(loss) for the period after tax (after exceptional items)	2.68	21.09	(0.13)	55.56	(6.96)	19.83			
Total comprehensive income / (loss) for the period [comprising Profit / (loss) for the period (after tax) and Other Comprehensive Income (after tax)]	2.21	20.90	(1.30)	54.12	(8.64)	16.46			
Equity Share Capital	14.48	14.48	14.48	14.48	14.48	14.48			
Other equity (excluding revaluation reserves)						163.47			
Earnings Per Share (of Rs.10/- each) (for continuing and discontinued operations) - 1. Basic (Rs.) : 2. Diluted (Rs.) :	1.86 1.86	14.57 14.57	(0.09) (0.09)	38.40 38.40	(4.81) (4.81)	13.71 13.71			

1. The above is an extract of the detailed format of Annual/Quarterly Financial Results filed with the Stock Exchanges under Regulation 33 of the SEBI (Listing and Other Disclosure Requirements) Regulations, 2015. The full format of the Annual/Quarterly Financial Results are available on the websites of Stock Exchange(s) (www.bseindia.com, www.nseindia.com) and on Company's website (www.smlisuzu.com).



For and on behalf of the Board of Directors

Place: New Delhi Date: 9 February 2024

(Junya Yamanishi) Managing Director & CEO DIN: 09174162

CWNNECT BROADBAND

QUADRANT TELEVENTURES LIMITED

CIN: L00000MH1946PLC197474

Regd Office: Flat no. 8, B-Type, Sadafuli Building, Tirupati Park, Gurusahani Nagar,
N-4, CIDCO, Aurangabad, — 431001 (Maharashtra)

Corporate Office: B-71, Phase VII, Industrial Area, Mohali (Punjab) - 160055, Tel: 0172-5090000

Email: secretarial@infotelconnect.com, Website: www.connectbroadband.in Statement of Unaudited Financial Results for the Quarter & Nine Months ended December 31, 2023

(Rs. in I										
		Quarter e	nded	Six Mont	hs ended	Year ended				
Particulars	31.12.2023	30.09.2023	31.12.2022	31.12.2023	31.12.2022	31.03.2023				
	Unaudited	Unaudited	Unaudited	Unaudited	Unaudited	Audited				
Total income from operations	6,493.77	6,900.45	9,766.94	20,475.39	32,041.12	39,625.41				
Net Profit / (Loss) for the period (before Tax, Exceptional and/or Extraordinary items)	(2,763.47)	(2,765.14)	(2,952.52)	(8,214.08)	(7,619.70)	(10,500.88)				
Net Profit / (Loss) for the period before Tax (after Exceptional and/or Extraordinary items)	(2,763.47)	(2,765.14)	(2,952.52)	(8,214.08)	(7,619.70)	(10,500.88)				
Net Profit / (Loss) for the period after Tax (after Exceptional and/or Extraordinary items)	(2,763.47)	(2,765.14)	(2,952.52)	(8,214.08)	(7,619.70)	(10,500.88)				
Total Comprehensive Income for the period [Comprising Profit/ (Loss) for the period (after tax) and Other Comprehensive Income (after tax)]	(2,742.75)	(2,759.15)	(2,946.54)	(8,195.86)	(7,627.61)	(10,509.35)				
Equity Share Capital (Face value of Re. 1/- each)	6,122.60	6,122.60	6,122.60	6,122.60	6,122.60	6,122.60				
Reserves (excluding Revaluation Reserves as shown in the Balance Sheet of previous year)						(244,633.11)				
Basic and Diluted Earnings Per Share (In Rs.) * * Basic and Diluted Earnings Per Share (EPS) is not annualised for the quarter and nine months ended December 31, 2023, quarter ended September 30, 2023 and December 31, 2022	(0.45)	(0.45)	(0.48)	(1.34)	(1.24)	(1.72)				

NOTES: The above is an extract of the detailed format of Financial Results filed with the Stock Exchanges under Regulation 33 of the SEBI (Listing Obligations and Disclosure Requirements) Regulations, 2015. The full format of the Financial Results are available on the Stock Exchange website (www.bseindia.com) and the Company's website (www.connectzone.in). By Order of the Board

For QUADRANT TELEVENTURES LIMITED Dinesh Ashokrao Kadam Whole Time Director

Date: February 09, 2024 Place of Signing : Aurangabad

(DIN: 08282276) CIN:U65929MH1990PLC057829



Regd.Office: AVINISHA TOWER, MEHADIA CHOWK, DHANTOLI, NAGPUR - 440 012. Ph no.0712-6663999 Website: www.berarfinance.com E-mail: investor.relations@berarfinance.com

Extract of Financial Results for the quarter ended December 31, 2023 [Regulation 52(8) read with Regulation 52(4) of the Securities and Exchange Board of India (Listing Obligations and Disclosure Requirements) Regulations, 2015 (SEBI Listing Regulations)]

Sr. No.	PARTICULARS		Quarter ended Dec. 31, 2022	
140.		UNAUDITED	UNAUDITED	AUDITED
1	Total Income from Operations	6662.90	6259.69	21788.93
2	Net Profit/(Loss) for the period (before Tax, Exceptional and/or Extraordinary items #)	741.10	1000.83	2172.78
3	Net Profit/(Loss) for the period before tax (after Exceptional and/or Extraordinary items #)	741.10	1000.83	2172.78
4	Net Profit /(Loss)for the period after tax (after Exceptional and/or Extraordinary items#)	517.58	892.62	1708.12
5	Total Comprehensive Income for the period [Comprising Profit for the period (after tax) and Other Comprehensive Income (after tax)]	522.11	897.90	1709.27
6	Paid -up Equity Share Capital	1233.68	1233.68	1233.68
7	Reserves (excluding Revaluation Reserve)	11895.60	10345.60	11895.60
8	Securities Premium Account	14123.94	14123.94	14123.94
9	Net worth (Including Retained earnings and ESOP)	29113.77	27579.63	27523.60
10	Paid up Debt Capital/ Outstanding Debt	92679.81	85014.88	83190.22
11	Outstanding Redeemable Preference Shares	NA	NA	NA
12	Debt Equity Ratio	3.18	3.08	3.02
13	Earnings Per Share (of Rs.10/- each) (for continuing and discontinued operations)*			11199042
	a) Basic	4.20	7.24	13.85
	b) Diluted	4.18	7.24	13.79
14	Capital Redemption Reserve	NA	NA	NA
15		NA	NA	NA
16	Debt Service Coverage Ratio	NA	NA	NA
17	Interest Service Coverage Ratio	NA	NA	NA

Exceptional and/or Extraordinary items adjusted in the Statement of Profit and Loss in accordance with Ind AS Rules.

Not annualised for quarter ended December 31, 2023 and December 31, 2022.

Notes: a) The above Results have been reviewed by the Audit Committee and subsequently approved by the Board of Directors at their respective meetings held on February 09, 2024.

b) The above is an extract of the detailed format of financial results filed with the BSE Limited ("Stock Exchange") under Regulation 52 of the SEBI Listing Regulations. The full format of the financial results is available on the website of the Stock Exchange i.e www.bseindia.com and on the website of the Company i.e www.berarfinance.com

For the other line items referred in regulation 52 (4) of the SEBI Listing Regulations, pertinent disclosures have been made to BSE Limited and can be accessed on www.bseindia.com. and on the website of the Company i.e

Date: February 09, 2024

Place: Nagpur

d) This Extract of Financial Results has been prepared in accordance with the requirement of Regulation 52 of the SEBI Listing Regulations read with Operational Circular bearing reference no. SEBI /HO /DDHS /DDHS_Div1 /P /CIR/2022/0000000103 dated July 29, 2022 as amended ("Circular").

> For and on behalf of Board of Directors of Berar Finance Limited

Sd/-

(Sandeep Jawanjal) Managing Director DIN: 01490054

H HERANBA

CIN: L24231GJ1992PLC017315 રજ્ઞસ્ટર્ડ ઓફીસ: પ્લોટ નં.૧૫૦૪/૧૫૦૫/૧૫૦૬/૧ જાઆઇડીસી, ફેઝ-૩, વાપી, વલસાડ-૩૯૬૧૯૫, ગુજરાત, ભારત.

કોર્પોરેટ ઓફીસ: બીજો માળ, એ– વિંગ, ફોર્ચ્યુન અવિરાહી, જૈન દેરાસર રોડ, બોરીવલી– વેસ્ટ, મુંબઇ ૪૦૦૦૯૨ મહારાષ્ટ્ર, ભારત ઇમેઇલ: compliance@heranba.com વેબસાઇટ : www.heranba.co.in ટેલી નં.:+૯૧ ૨૨ ૨૮૯૮૭૯૧૨ ૩૧ ડિસેમ્બર, ૨૦૨૩ ના રોજ પુરા થતાં ત્રિમાસિક અને નવ માસિકના અલાચદા અને સંચુક્ત નાણાંકિય પરિણામોનું નિવેદ નાર્શાસ કરાયિયાય)

숙제	31.	¢ .	અલાયદા							સંર	ુક્ત -		
oi.		ત્રિમાસિકનાં અંતે		નવ માસિકનાં અંતે વર્ષનાં અંતે		ત્રિમાસિકનાં અંતે			નવ મારિ	નવ માસિકનાં અંતે			
		31.12.2023 30.09.2023 31.	31.12.2022 31.12.20	31.12.2023	1.12.2023 31.12.2022 3		31.12.2023	30.09.2023	31.12.2022	31.12.2023	31.12.2022	31.03.2023	
		ચકાસેલ	ચકાસેલ	ચકાસેલ	ચકાસેલ	ચકાસેલ	ઓડિટેડ	ચકાસેલ	ચકાસેલ	ચકાસેલ	ચકાસેલ	ચકાસેલ	ઓડિટેડ
1.	કામકાજમાંથી કુલ આવક	301.70	429.51	280.21	1033.46	1065.48	1324.38	299.66	426.29	276.03	999.16	1058.64	1318.82
2	ગાળાનો ચોખ્ખો નફો/(તોટો)	26.07	43.97	18.38	72.09	125.99	144.14	16.92	37.81	16.34	48.56	122.97	137.58
	(વેરા, અપવાદરૂપ ચીજો પહેલા)												
3	અપવાદરૂપ ચીજો (ખર્ચા)	2	2	- 5		-	727	-	-	-	-	2	- 2
4	વેરા પહેલા ગાળાનો સોખ્ખો નફો/(તોટો) (અપવાદરૂપ ચીજો પછી)	26.07	43.97	18.38	72.09	125.99	144.14	16.92	37.81	16.34	48.56	122.97	137.58
5	વેરા પછી ગાળાનો યોખો નફો/(તોટો) (અપવાદરૂપ ચીજો પછી)	19.22	32.51	14.39	53.26	95.78	110.11	13.92	26.91	12.62	35.23	93.24	104.37
6	ગાળાની કુલ સર્વગ્રાહી આવક /(તોટો)	19.26	32.57	14.51	53.40	96.22	110.30	13.98	26.96	12.74	35.37	93.69	104.55
7	ઇક્વિટી શેર મુડી (મુળ કિંમત રૂ. ૧૦/– પ્રતિદિહ)	40.01	40.01	40.01	40.01	40.01	40.01	40.01	40.01	40.01	40.01	40.01	40.01
8	અન્ય ઇક્વિટી		-	-	-	-	776.10	-	-	-		- 5	810.37
9	શેર દીઠ કમાણી – (મુળ કિંમત પ્રતિદિઠ રૂા. ૧૦/–)												
	મૂળ (રૂા. માં)	4.80	8.12	3.60	13.31	23.94	27.52	3.48	6.73	3.15	8.81	23.30	26.09
	ઘટાડેલી (રૂા. માં)	4.80	8.12	3.60	13.31	23.94	27.52	3.48		3.15	8.81	23.30	26.09

નોંધઃ ૧. સેબી (લિસ્ટીંગ ઓબ્લીગેશન્સ અને કિસક્લોઝર રીક્લાચરમેન્ટ્સ) નિયમનો, ૨૦૧૫ ના નિયમન ૩૩ હેઠળ સ્ટોક એક્સસેન્જમાં ફાઇલ કરેલ વિગતવાર નાણાંકિય પરિણામોનો સાર ઉપર મુજબ છે. આ નાણાંકિય પરિણામોની સંપૂર્ણ

માહિતી સ્ટોક એક્સરોન્જોની વેબસાઇટ એટલે કે www.bseindia.com અને www.nseindia.com અને કંપનીની વેબસાઇટ www.heranba.co.in પર ઉપલબ્ધ છે. ર. ઉપરોક્ત પરિણામોની ઓડિટ કમિટી દ્વારા સમીક્ષા કરવામાં આવી હતી અને ત્યારબાદ ૦૯ ફેબ્રુઆરી, ૨૦૨૪ ના રોજ યોજાયેલ બોર્ડ ઓફ ડાયરેક્ટર્સની સંબંધિત બેઠકોમાં તેમના દ્વારા મંજુરી આપવામાં આવી હતી.

૩. પાછલા નાણાંક્ચિ ગાળાના આંકડાઓ જરૂર જણાઇ ત્યાં પુન:વર્ગીકૃત/પુર્નગઠિત/પુન:સ્થાપિત કરવામાં આવેલ છે.

બોર્ડના હુકમથી હેરંબા ઇન્ડસ્ટ્રીઝ લીમીટેડ માટે, રઘરામ કે. શેટ્ટી મેનેજાંગ ડાયરેક્ટર (ડીઆઇએન:000૩૮૭૦૩)

Finolex Cables Limited

Registered Office: 26-27, Mumbai-Pune Road,

Pimpri, Pune 411 018 (India)

Tel: (91) (20) 27506200 | Fax: (91) (20) 27472239 Website: http://www.finolex.com | Email: sales@finolex.com

CIN: L31300MH1967PLC016531

Statement of Standalone & Consolidated Financial results of Finolex Cables Limited for the quarter and nine months ended 31st December,2023 Prepared in compliance with the Indian Accounting Standards (Ind AS)

							(Rs. in Crore)	
			Standalone		Consolidated			
	Particulars	Quarter	Ended	Nine Months Ended	Quarter	Nine Months Ended		
	Process selections recovered.	31-Dec-23	31-Dec-22	31-Dec-23	31-Dec-23	31-Dec-22	31-Dec-23	
		Unaudited	Unaudited	Unaudited	Unaudited	Unaudited	Unaudited	
1.	Total Income from Operations	1,266.71	1,183.29	3,781.75	1,266.71	1,183.29	3,739.04	
2.	Net Profit before Tax	166.86	162.94	556.74	197.76	188.87	614.23	
3.	Net Profit after Tax	127.75	134.87	425.38	150.98	154.31	465.59	
4.	Total Comprehensive Income	135.08	138.28	454.99	157.88	157.61	493.91	
5.	Paid up Equity Share Capital (Face Value Rs. 2/- each)	30.59	30.59	30.59	30.59	30.59	30.59	
6.	Earnings per Share (of Rs. 2/- each) (Not Annualised)							
	(a) Basic (in Rs.) / Share (Not Annualised for quarters)	8.35	8.82	27.81	9.87	10.09	30.44	
	(b) Diluted (in Rs.) / Share (Not Annualised for quarters)	8.35	8.82	27.81	9.87	10.09	30.44	

Note:

The above is an extract of the detailed format for quarter and nine months ended financial results filed with the Stock Exchange under Regulation 33 of the SEBI (Listing Obligations & Disclosure Requirements) Regulations, 2015. The full format of the Standalone & Consolidated financial results for the quarter and nine months ended 31 December, 2023 are available on the Stock Exchange websites www.nseindia.com and www.bseindia.com and under the Investor Relations section of our website at http://www.finolex.com. By Order of the Board

Ratnakar Barve Place: Pune Executive Director Date: 9th February, 2024 (DIN:09341821)



6

8

Equity Share Capital

(a) Basic (b) Diluted

Reserves (excluding Revaluation Reserve)

Earnings Per Share (of Re.1/- each) (not annualised)

UNITED BREWERIES LIMITED

stered office: OB Tower, OB City, #24, Vittal Mailya Road, Bengaluru Phone: 080 - 45655000, Fax: 080 - 22211964, 22229488

Statement of standalone and consolidated financial results for the guarter ended December 31, 2023

CIN: L36999KA1999PLC025195, Email: ublinvestor@ubmail.com, Website: www.unitedbreweries.com

Rs. in Lakhs

2,644

(0.07)

(0.07)

			Standalone		Consolidated Quarter ended			
	Particulars		Quarter ended					
2 N 3 N 4 N		December 31, 2023 Unaudited	September 30, 2023 Unaudited	December 31, 2022	December 31, 2023 Unaudited	September 30, 2023 Unaudited	December 31, 2022 Unaudited	
				Unaudited				
1	Total Income from operations	4,17,724	4,20,306	3,71,148	4,17,975	4,20,495	3,71,354	
2	Net Profit for the period before tax and exceptional items	11,581	14,455	3,786	11,688	14,403	3,826	
3	Net Profit for the period before tax and after exceptional items	11,581	14,455	474	11,688	14,403	514	
4	Net Profit for the period after tax and exceptional items	8,485	10,762	(214)	8,580	10,717	(181)	
5	Total Comprehensive Income/(Expense) after tax [comprising Profit/ (Loss) for the period (after tax) and Other Comprehensive Income/	8,410	11,172	(246)	8,505	11,127	(213)	

Statement of standalone and consolidated financial results for the year to date ended December 31, 2023

2,644

3.21

3.21

2,644

4.07

4.07

2,644

(0.08)

(0.08)

2,644

3.23

3.23

2,644

4.06

4.06

			Standalone		Consolidated			
	Particulars -	Year t	o date	Year ended March 31, 2023	Year to	Year ended		
SI. No.		December 31, 2023	December 31, 2022		December 31, 2023	December 31, 2022	March 31, 2023	
		Unaudited	Unaudited	Audited	Unaudited	Unaudited	Audited	
1	Total Income from operations	13,63,202	12,60,092	16,69,215	13,63,813	12,60,772	16,70,052	
2	Net Profit for the period before tax and exceptional items	44,048	43,536	44,857	44,138	43,695	45,043	
3	Net Profit for the period before tax and after exceptional items	44,048	40,224	41,545	44,138	40,383	41,731	
4	Net Profit for the period after tax and exceptional items	32,855	29,373	30,346	32,931	29,481	30,468	
5	Total Comprehensive Income/(Expense) after tax [comprising Profit/ (Loss) for the period (after tax) and Other Comprehensive Income/ (Expense) (after tax)]	33,168	29,397	30,688	33,244	29,505	30,810	
6	Equity Share Capital	2,644	2,644	2,644	2,644	2,644	2,644	
7	Reserves (excluding Revaluation Reserve)	·	•	3,93,482		3	3,93,845	
8	Earnings Per Share (of Re.1/- each) (not annualised)							
	(a) Basic	12.43	11.11	11.48	12.44	11.13	11.50	
	(b) Diluted	12.43	11.11	11.48	12.44	11.13	11.50	

The above is an extract of the detailed format of Quarterly and Year to date Financial results filed with Stock Exchanges under Regulation 33 of the SEBI (Listing Obligations and Disclosure Requirements) Regulations, 2015 as modified by circular No: CIR/CFD/FAC/62/2016 dated July 05, 2016. The full format of Quarterly and Year to date Financial results are available on the website of Stock Exchanges at www.bseindia.com and www.nseindia.com and also company's website at www.unitedbreweries.com.

> By Order of the Board For United Breweries Limited Sd/-Vivek Gupta Managing Director

Place : Bengaluru Date: February 8,2024